

SAACKE

IX BUT

# THE ALL-ROUNDER AMONG THE TOOL GRINDING MACHINES



for different tools


**Compact automation** 

due to an integrated chain loader

## The new generation of an absolute all-rounder


Several sophisticated developments make the latest generation of the UW I D a true master of flexibility and a space wonder. Instead of optionally docking the chain loader to the machine in a separate unit, the UW I D skilfully integrates the complete chain loader with up to 320 workpieces volume right inside the machine. This not only makes the outer dimensions of the machine much more compact, but also reduces the tool change time. The greatest time savings are, however, achieved by the UW I D during the grinding wheel change. The completely newly designed mechanism causes the machine to quickly roll the prepared grinding wheel packages right under the spindle to achieve time savings of up to 70 percent. The entire grinding wheel change thus reduces to only 12 seconds. The ideal partner for anyone who wants to produce efficiently and compactly.





## **Compact kinematic** - maximum flexibility

Flexible loading systems matching any process



### A Glance at Advantages

- Flexible Set-Up using the Fully Automatic Grinding Wheel Changer with 6 Magazine Positions (optional 12)
- Simultaneous and automatic changing of the cooling nozzles with the grinding wheel packages
- High automation due to the integrated tool changing system
- High Accuracy due to Positioning the Grinding Wheel in the Center of the Grinding Head Rotational Axis
- Digital control and axis drives resulting in high dynamic in all axes
- Work head with direct drive suitable for cylindrical grinding up to 600 rpm (optional 1,000 rpm)
- User-friendly software for the complete grinding of metal, wood or profile machining tools

### **Integrated Pick-Up Loading System**

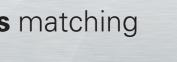
### **Capacity**:


- 3.0 to 5.0 mm shank dia. 143 tools
- 5.1 to 9.0 mm shank dia. 90 tools
- 9.1 to 12.0 mm shank dia. 70 tools
- 12.1 to 16.0 mm shank dia. 54 tools
- 16.1 to 20.0 mm shank dia. 35 tools
- 20.1 to 32.0 mm shank dia. 18 tools

### Chain-driven loader – Capacity 320 tools

- including the tool loading device
- for production and regrinding

Automatic collet changeover simplifies a "chaotic" arrangement of tool types and diameters.







## Cycle times will decrease as a result of the CNC moving steady rest technology

- Mounted on the grinding table as a 6th axis
- Equipped with low wear, high precision linear guide ways
- For support and guidance of long tools during the grinding process
- Optimal control of the grinding deflection over the complete grinding length
- Supported directly beneath the contact point of the grinding wheel
- Through a creative adaptable system, different solutions are possible
- Tailstock adapters available include a full or halfround bushing
- Special solution allows high precision guiding for tools with tapered diameter

## Hobs & co.

- Grinding of straight- and spiral fluted hobs, stability • Nominal drive motor rating up to 36 kW for grinand output up to module 12 in quality up to AAA ding wheels up to dia. 250 mm
- Integrated dressing of the grinding wheel
- Measuring probe for positioning of the hob

• Working area between centers up to 480 mm

## Greatest Variety with Highest Precision

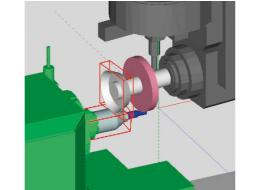
## **Technical** Data

Tool data

Max. diameter

## NUMROTOplus® Software

- The flexible and multifunctional NUMROTOplus ® Software is perfect to program special tools in a short amount of time
- An exceptional variety of programs with a builtin database for tools, technology and grinding wheel packages
- Straightforward and easy to install Software updates are available over the complete machine life
- 3D collision monitoring and machine simulation
- The software is compatible with a commercially available and standard PC; from your local PC supplier







Tools for the woodworking Industry











Max. diameter for complete grinding Max. edge length for complete grinding (measured at the front edge of the work head) Centre height Grinding table X-axis Longitudinal traverse Feed rate **Cross slide Z-axis** Longitudinal traverse Feed rate Vertical travel Y-axis Vertical travel Feed rate Grinding head B-axis Swivel in horizontal plane Motor grinding spindle Grinding wheel arbor with rapid clamping Grinding spindle speed infinitely variable 2,000 – 12,000 rpm (optional 20,000 rpm) Max. Grinding wheel diameter Grinding wheel changer Number of magazine positions Workhead A-axis with direct drive Work spindle taper Plane face (ISO 50) Through bore capacity Through bore capacity by automatical clamping Indexing accuracy Max. rpm of work spindle (optional 1,000 rpm) **Drive output rating** Grinding motor, peak capacity (optional 26 or 36 kW) Longitudinal path drive motor X-axis

Workhead drive motor A-axis Cross travel drive motor Z-axis Vertical travel drive motor Y-axis 3 kW Grinding head B-axis 3 kW 5,200 kg Weight approx.

Subject to technical change.

Descriptions and pictures contain optional accessories.

Deep-hole Drills

P. 10

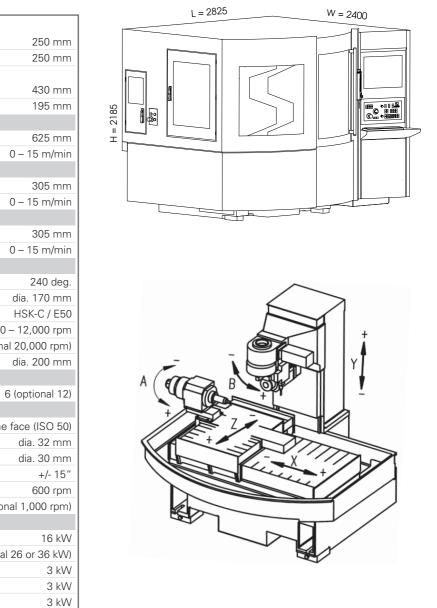
Disc type Milling Cutters

Shaper Cutters

Burrs

Taps

Inserts



P. 11

# UWID





Gebr. SAACKE GmbH & Co.KG Präzisionswerkzeuge und Werkzeugschleifmaschinen Kanzlerstr. 250 75181 Pforzheim Fon (+49) 7231 / 956-0 Fax (+49) 7231 / 956-290 www.saacke-pforzheim.de info@saacke-pforzheim.de

